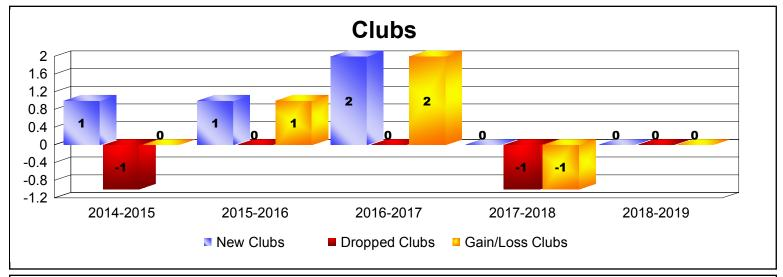
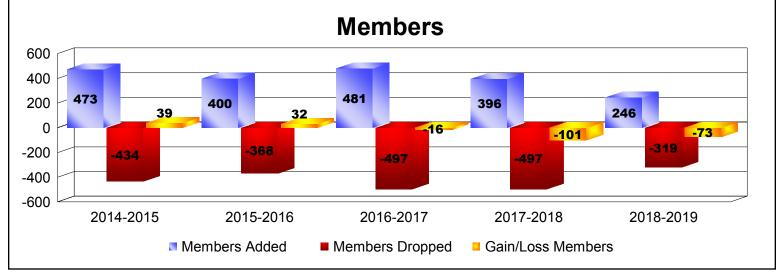
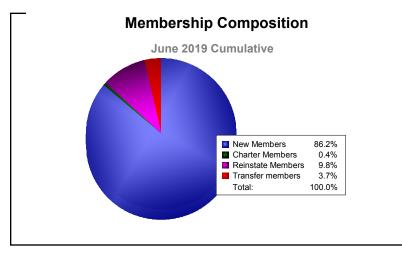
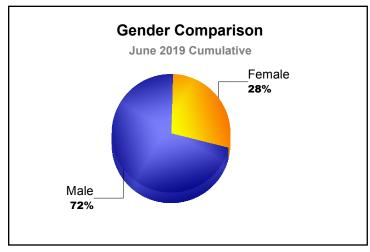
District 300 E1 As of June 2019 Cumulative

Year	New Clubs	Dropped Clubs	Gain/ Loss Clubs	New Members	Charter Members	Reinstate Members	Transfer Members	Total Member Added	Total Members Dropped	Gain/ Loss Members
2014-2015	1	-1	0	404	36	20	13	473	-434	39
2015-2016	1	0	1	314	42	34	10	400	-368	32
2016-2017	2	0	2	368	68	26	19	481	-497	-16
2017-2018	0	-1	-1	350	7	23	16	396	-497	-101
2018-2019	0	0	0	212	1	24	9	246	-319	-73
Average	1	0	0	330	31	25	13	399	-423	-24









MBR0065 Page 1 of 1 10/3/2019 3:08:41PM